

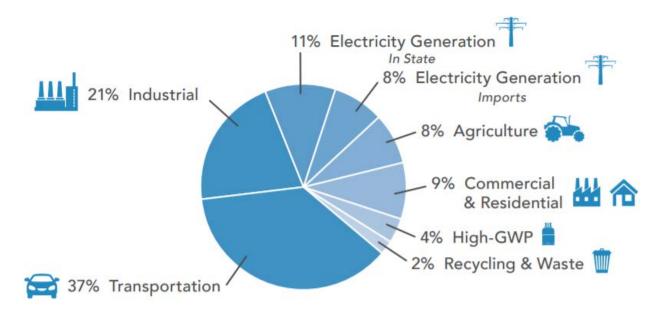
2017 Scoping Plan Update and Scope of Current Cap-and-Trade Rulemaking



June 20, 2018

GHG Emissions Inventory

CALIFORNIA CARBON EMISSIONS BY SCOPING PLAN SECTOR



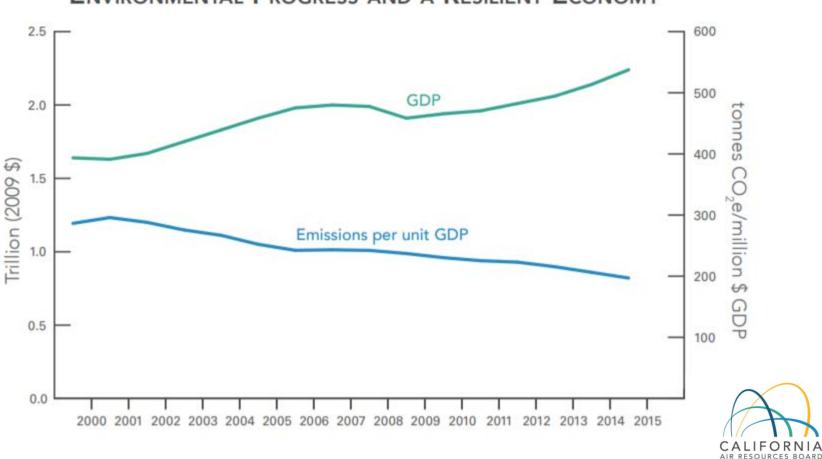
2015 Total Emissions 440.4 MMTCO₂e

- Natural & working lands are not included in the scope of the statewide limit
- ~898 MMT carbon in "live stocks" – forests, grasses, scrub

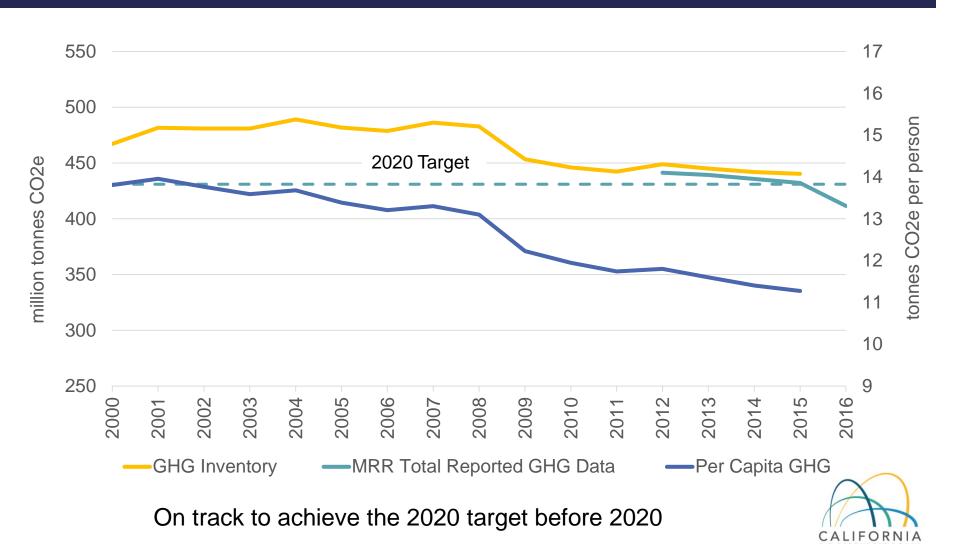


California's Economy is Growing

ENVIRONMENTAL PROGRESS AND A RESILIENT ECONOMY



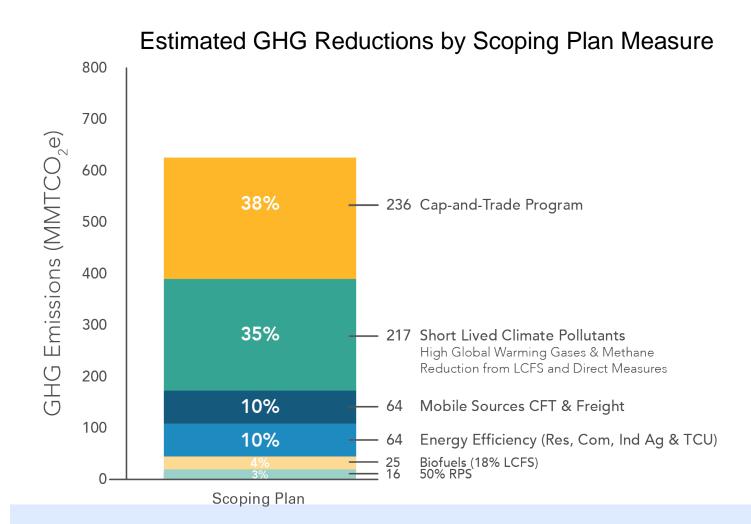
GHG Emissions Trends



Key Metrics for Tracking Progress

- Annual GHG Inventory
 - Emissions by sector
 - Production data for specific sectors
 - Weather patterns
- Tonnes per million \$GDP
- Volumes of renewable fuels (low carbon fuels)
- Penetration of ZEVs, efficient medium and heavy duty vehicles
- GWh of renewable electricity, RPS statistics
- Energy demand

2017 Scoping Plan Measures



Implementation of 2017 Scoping Plan

- Low Carbon Fuel Standard Regulation
 - Increased 2030 carbon intensity from 18% in the 2017 Scoping Plan to 20% in the current staff proposal
- SB 350 Integrated Resource Plans
 - Data suggests three largest investor owned utilities will achieve 50% RPS by the end of this decade, 10 years ahead of the SB 350 mandate
- Work continues to identify mechanisms to reduce vehicles mile traveled as modeled in the 2017 Scoping Plan
- Work continues on measures in the Short-lived Climate Pollutant Strategy

Cap-and-Trade Program

- Economy-wide program with declining cap
- Includes steadily increasing auction floor price to create an economic incentive for investments in cleaner, more efficient technologies
- Total emissions to be delivered by program are uncertain as those ultimately depend on performance of complimentary measures, economic growth through 2030, and other factors
- Goal is to ensure carbon price allows for efficient and timely discovery of lowest cost emission reduction technologies

Board Resolution 17-21

July 2017, Board Resolution 17-21 directed staff to continue work on specific post-2020 allocation topics:

- Transition Assistance
 - Legacy contracts
 - Waste-to-Energy
- Allocation
 - Cap adjustment factors
 - Assistance factors

AB 398 Post-2020 Direction

- Program design changes
 - Price ceiling
 - Two price containment points
 - Treatment of unsold auction allowances
 - Reductions in offset usage limits, with differentiation for offsets with "direct environmental benefits to the State"
 - Post-2020 allocation assistance factors
- Evaluations and potential changes
 - Banking rules
 - Concerns on overallocation

Approach to Current Rulemaking

- Continue market design for steady, predictable, increasing floor price, with a declining cap, to prompt investments and actions to achieve midand long-term GHG reductions
- Carbon price signal should conform to legislation and maintain integrity of the pre-2021 period of the Program
- Avoid penalizing covered entities in response to early action to reduce GHGs or investments in allowances
- Collaboration through Program linkage
- Maintain benefits of Program's market features
 - Cost-effective through opportunities to identify lowest GHG reductions across economy
 - Compliance flexibility through trading and multiyear compliance periods
 - Minimize leakage

CARB Next Steps

- No specific staff proposals at this time
- Public workshops first half of 2018
- Formal 45-day staff proposal late summer 2018 with comment period
- Tentative first Board hearing Fall 2018
- Tentative final Board hearing December 2018

Reporting and Oversight

Ongoing monitoring and reporting provides opportunities for public input, Board feedback, and adjustments if needed

- CARB <u>annual</u> Greenhouse Gas Inventory (data) and <u>annual</u> Mandatory GHG Reporting Data
- Annual status report to the Board on Scoping Plan implementation
- Update to AB 32 Scoping Plan at least once every 5 years (written report)
- SB1018 (written reports)
 - Semi-annual update on key climate programs
 - Semi-annual report on actions proposed by WCI, Inc.
 - Annual fiscal report on prior fiscal year
 - Annual resource report on resources by major program area



Reporting and Oversight, cont.

- AB 197
 - Annual informational report by CARB Chair on emissions covered by Scoping Plan
- □ AB 398
 - Annual report by the Independent Market Advisory Committee on environmental and economic performance of relevant climate policies
 - Annual report by the Legislative Analyst Office on the economic impacts and benefits of specified greenhouse gas emissions targets

